#### **UIIC AO 2016**

#### RECRUITMENT FOR THE POST OF AO (GENERALIST & SPECIALIST), 2016 DISCIPLINE WISE CUT OFF FOR SELECTION IN MAIN LIST

DISCIPLINE	U	IR	0	ВС	S	C	5	T	PW	D-VI	PW	D-HI
	HIGH	LOW	HIGH	LOW	HIGH	LOW	HIGH	LOW	HIGH	LOW	HIGH	LOW
GENERALIST	78.062	67.375	71.590	63.280	77.250	61.840	64.310	56.030	68.187	58.50	56.968	50.031
ACTUARY	57.720	50.250	0	0	0	0	0	0	0	0	0	0
LEGAL	69.060	55.000	47.690	46.590	48.910	48.780	52.410	52.410	0	0	0	0
CIVIL	78.530	54.380	56.590	56.590	55.160	55.160	46.840	46.840	0	0	0	0
MECH & ELEC	67.630	63.750	63.590	57.660	57.440	53.530	63.690	63.690	0	0	0	0
FINANCE	68.280	59.410	58.970	52.000	57.310	54.810	50.190	42.940	0	0	0	0
(I				- 9				<u></u>				

The Examination was Easy there were 5 sections namely English, Reasoning, Quantitative Aptitude, G.A. and Computers along with these there was also a Descriptive writing test (Essay and Letter Writing).



#### **RBI GRADE B 2016 PRELIMS**

Test wise and aggregate cut – off marks in Phase- I examination held on September 4, 2016, for shortlisting the candidates for Phase-II examination for the post of Officers Grade-B (General)- DR-BY-2016

Section	Category						
Section	GENERAL	овс	SC	ST	PWD (OH/HI/VH)		
GENERAL AWARENESS (Maximum Marks = 80)	20.00	16.00	14.25	14.25	14.25		
REASONING (Maximum Marks = 60)	15.00	12.00	10.75	10.75	10.75		
ENGLISH LANGUAGE (Maximum Marks = 30)	7.50	6.00	5.25	5.25	5.25		
QUANTITATIVE APTITUDE (Maximum Marks = 30)	7.50	6.00	<b>5</b> .25	5.25	5.25		
TOTAL SCORE/ Aggregate (Maximum Marks = 200)	98.50	88.50	84.50	84.50	84.50		

- 1. Quant section was difficult and Reasoning section was relatively easier.
- 2. Level was at par with SBI PO 2016 exam.
- 3. Two Reading Comprehension in English Section.
- 4. New type question introduced in English Passage inference among multiple statements
- 5. General Awareness maximum question from Current Affairs



#### **RBI GRADE B 2016 MAINS**

#### CUT-OFF MARKS DECIDED BY THE BOARD AT VARIOUS STAGES OF THE RECRUITMENT PROCESS:

RECRUITMENT STAGE	Сатедогу						
RECROTTMENT STAGE	GENERAL	OBC	SC	ST			
AGGREGATE CUT - OFF MARKS IN PAPER-I, PAPER II							
AND PAPER- III TAKEN TOGETHER IN WRITTEN	176.75	161.75	155.75	155.75			
EXAMINATION FOR SHORTLISTING THE CANDIDATES	170.75	101.75	155.75	199.79			
FOR INTERVIEW (OUT OF TOTAL 300 MARKS).	N. Carlotte						
AGGREGATE MARKS IN WRITTEN EXAMINATION AND							
INTERVIEW TAKEN TOGETHER (OUT OF TOTAL 350							
MARKS) OBTAINED BY THE LAST RECOMMENDED	225 50	211 00	204 25	210 25			
CANDIDATE UNDER THE RESPECTIVE CATEGORY WITH	220.00	211.00	204.25	210.25			
REFERENCE TO THE NO. OF VACANCIES NOTIFIED							
UNDER EACH CATEGORY.							

- The level of this exam was Difficult.
- 2. Financial management section was fully based on facts many question were asking amounts, percentage scheme names, coverage of scheme.
- 3. Economic and Social Issue section was tough.
- 4. This exam made it clear that through study and studying through multiple sources is the key.
- 5. English section had (Essay + Reading Comprehension + Précis)

Centre wise/Category wise cut off in respect of the preliminary online examination for the post of Assistant held on December 24, 2016										
Office	SC	ST	OBC	GEN		PWD		EX	(S	
					HI	OH	VI	EXS-1	EXS-2	
Ahmedabad	-	51.25	68.00	73.75	42.00	36.25	40.00	#	48.50	
Bengaluru	62.50	58.75	68.00	71.75	38.00	30.00	42.50	57.00	43.50	
Bhopal	68.50	53.25	74.25	77.75	#	50.00	39.50	#	50.25	
Bhubaneswar	66.50	57.25	-/	79.75	31.50	51.75	46.00	50.25	61.75	
Chandigarh	67.00	/ -	73.75	81.50	34.25	49.50	32.50	34.00	54.00	
Chennai	70.25	- /	76.25	78.25	#	32.00	35.25	49.25	42.50	
Guwahati	68.00	57.50	70.25	72.50	#	39.75	66.50	#	35.75	
Hyderabad	73.75	70.00	78.00	81.50	37.50	66.75	62.00	43.75	59.25	
Jaipur	69.00	62.25	76.00	80.50	#	-	-	49.00	55.75	
Jammu	66.75	50.75	62.75	76.00	#	41.25	56.00	-	41.25	
Kanpur & Lucknow	67.25	63.00	73.50	79.75	36.25	52.25	38.75	44.25	59.50	
Kolkata	68.25	-	72.75	80.75	39.25	37.50	35.25	52.25	51.75	
Mumbai	63.75	47.50	66.00	70.25	45.00	55.75	61.00	33.75	41.75	
Nagpur	-	-	68.00	71.75	41.75	40.50	37.00	#	43.00	
New Delhi	70.00	-	73.25	81.00	34.50	52.25	55.25	37.25	56.50	
Patna	68.00	65.25	75.50	80.25	35.50	61.50	52.50	35.75	55.00	
Thiruvananthapuram & Kochi	68.75	-	77.75	81.00	-	-	42.75	67.50	58.00	
NONAGANOV										

RBI
ASSISTANT
PRELIMS
2016-17



<sup>-</sup> NO VACANCY

<sup>#</sup> NO CANDIDATE QUALIFIED



#### Cut-off marks in the main online examination of provisionally selected candidates. Category-wise and Centre-wise marks are as given below.

Centre	Gen	SC	ST	овс	PWD	EXS
Ahmedabad	112	NV	79.75	95.50	*	_*
Bengaluru	113	93.50	94.00	96.75	121.75	_*
Bhopal	122.75	101.00	84.75	112.25	113.75	_*
Bhubaneswar	116.50	88.75	79.75	NV	*	_*
Chandigarh	127.00	96.00	NV	107.75	*	_*
Chennai	123.75	103.00	NV	117.00	119.75	_*
Guwahati	107.25	94.25	74.50	119.50	*	_*
Hyderabad	126.00	107.25	108.00	115.75	_*	115.75
Jaipur	124.50	98.75	94.50	113.75	_*	120.25
Jammu	116.50	96.50	*	104.00	*	_*
Kanpur & Lucknow	119.00	97.00	97.00	101.50	119.75	_*
Kolkata	126.00	91.50	NV	107.00	_*	106.00
Mumbai	111.50	97.00	73.00	105.25	115.50	_*
Nagpur	107.00	NV	NV	103.25	_*	_*
New Delhi	128.25	108.50	NV	113.25	128.00	_*
Patna	116.50	90.25	100.75	104.50	*	_*
Thiruvananthapuram &	128.75	97.25	NV	119.00	131.00	103.75
Kochi						

## RBI ASSISTANT MAINS 2016-17

- 1. All sections were moderate to difficult.
- 2. Only General Awareness was easy relatively.
- 3. Computer question were also tricky.
- 4. Capsules of General Awareness + Computer helped students.



#### NABARD GRADE A & B MANAGERS

					11. 1			
POST	POST CODE	SC 01	ST 05	OBC 09	GEN 13	HI 14	OC 15	VC 16
ASSISTANT MANAGERS (GRADE 'A')	01	95.00	81.50	99.25	112.50	65.75	88.25	84.75
MANAGERS (GRADE 'B')	02	104.75	99.25	109.25	122.00		- :	-

- 1. There were 7 sections English, Reasoning, Quant, General Awareness, Computer, Economy & State, Agriculture.
- 2. Level of the examination was Moderate Difficult
- 3. English was of conventional pattern.
- 4. Reading Comprehension was economy based but not that difficult.
- 5. Quant was a bit calculative but Reasoning and Computer were easier relatively.



		TITLE	SELEC	TLIST		
REGIONAL OFFICE & CODE	SC (01)	ST (03)	OBC (05)	GENERAL (07)	PWD	EXS
ANDAMAN & NICOBAR (01)				132.25		
ANDHRA PRADESH / TELANGANA (02)	123.00	- H	128.75	131.25	-	128.50
ARUNACHAL PRADESH (03)	and the	**		127.25	-	
BIHAR (05)	130.50	-	131.00	138.00		110.75
CHHATTISGARH (06)	4	126.50		138.50	-	120.50
GUJARAT (07)	- (	- /	-	129.50	22	%
HEAD OFFICE, MUMBAI (08)	125.50	112.75	130.75	132.00	125.25	118.00
HIMACHAL PRADESH (09)	300	( to the last of t	-	130.50	**	**
JAMMU & KASHMIR (10)	-	**		138.00	***	-
JHARKHAND (11)		117.50		130.50		116.50
KARNATAKA (12)	121.50		121.25	126.25	121.00	97.00
MADHYA PRADESH (13)	126.00	115.75		136.00	-	118.50
MANIPUR (14)	44			134-75		
MEGHALAYA (15)	100		-	116.50		(mm)
MIZORAM (16)	-	11		122.50		-
NAGALAND (17)	577			133.50	-	-
NEW DELHI (18)	118.25	**		136.00		-
ODISHA (19)	120.00	107.25	-	133.50		119.00
RAJASTHAN (20)	116.00		134.25	137.00		120.00
TAMIL NADU (21)		-	129.75	131.00		103.50
TRIPURA (22)				117.50		77.1
UTTAR PRADESH (23)	126.75		128.75	144.75		109,50
UTTARAKHAND (24)	_		**	143.50		

# NABARD DEVELOPMENT ASSISTANT 2016

The level of both Prelims and Mains Exam was Easy-Moderate.



#### **BANK OF MAHARASHTRA 2016**

Sr. No.	Particulars	GEN	OBC	SC	ST	00	VI
1	Scale-	121	117.25	106	92.5	96.25	111.75
	I(PGDBF)						
2	Scale-II	60	53.25	52.50	1	55.75	-
3	Scale-III	60	52.50	52.50	53.25	52.75	59.75

- 1. Overall the paper was moderate difficult
- 2. General Awareness surprised students with more number of question from Static and Banking Awareness.
- 3. Reasoning was difficult.
- 4. Reading Comprehension was on American Banking & Economy.



#### **BANK OF BARODA 2016**

Category	Reasoning (50)	English(50)	General Awareness(50)	Quantitative Aptitude (50)		Descriptive Paper(50)	Total Out of (250)	GD (50)	Personal Interview (50)
SC	10.75	9.5	10.25	8	91.5	15	120	17.5	17.5
ST	10.75	9.5	10.25	8	74.25	15	101.75	17.5	17.5
OBC	10.75	9.5	10.25	8	103	15	131.75	17. <mark>5</mark>	17.5
UR	15.25	14.5	14.75	11.75	106.75	17.5	138.25	20	20
НІ	10.75	9.5	10.25	8	47.75	15	71.75	17.5	17.5
ОС	10.75	9.5	10.25	8	86.25	15	116.50	17.5	17.5
VI	10.75	9.5	10.25	8	81.75	15	119.50	17.5	17.5

- Level of examination was Easy Moderate
- 2. Quant was lengthy and G.A. was easy.
- 3. General Awareness had many question regarding RBI
- 4. RC was based on Education System



#### **IDBI EXECUTIVE 2017**

CATEGORY & CODE	11 - RE	12 - EL	13 - QA	TOTAL OUT OF
	(50)	(50)	(50)	(150)
SC (01)	15.00	5.00	11.00	90.00
ST (04)	15.00	5.00	11.00	80.00
OBC (07)	15.00	5.00	11.00	96.00
GENERAL (10)	21.00	9.00	15.75	101.25
OH (02, 05, 08, 11)	15.00	5.00	11.00	92.75
VI (03, 06, 09, 12)	15.00	5.00	11.00	90.00

- 1. There was only 1 exam comprising of 3 sections-(English, Reasoning, Quant) with 50 question in each section.
- 2. 3 Data Interpretation Sets (Bar + Pie Chart + Tabular) Moderate to difficult.
- 3. English & Reasoning were easy to moderate.
- 4. Reasoning Direction sense & Blood Relation were questions asked in paragraph form
- 5. English section had a new add on in the new pattern- Synthesis of sentence.

#### **NIACL AO PRELIMS**


SC	ST	OBC	UR	HI	oc	VI
57.25	51.25	59.75	65.50	26.50	52.25	55.50

#### **NIACL AO MAINS (Out of 200)**

SC	ST	OBC	UR	HI	oc	VI
81.5	72.25	88.25	99.25	67.5	75.75	84.75

#### NIACL AO DESCRIPTIVE (Out of 30)

sc	ST	ОВС	UR	HI	ОС	VI
13.5	13.5	15	15	13.5	13.5	13.5



#### **Takeaway from NIACL**

- 1. The Prelims exam was of moderate level.
- 3 (Seating Arrangement + Puzzle) but overall Reasoning section was easy moderate
- 3. In Prelims there were No Fillers in English section; Reading Comprehension was on Chile Tourism and Cloze test was Insurance Policy Related
- 4. Quant was Easy Moderate in Preliminary Exam.
- 5. Quant was difficult in Mains Exam 3 Data Interpretation (Bar, Tabular, Line)
- 6. In Mains exam English section there were Two Reading Comprehensions
- → Investment Policy
- → Rwanda Economy
- 7. English language questions were at par with CAT level; Idioms and Phrases were asked in this section as well.



Subject	Prelims	Mains
English	8.75/30	6/40
Quant	7.25/35	9/60
Reasoning	4.25/35	9/60
GA		13/40
Total	47.50/100	70/200
Descriptive		20/50
Mains +		90/250
Descriptive		
Interview		20/50
Final		49.75/100

#### **SBI PO 2016**

- 1. Prelims exam was of moderate level but tricky.
- 2. In reasoning section there were 4 Puzzles and 1
  Seating Arrangement.
- 3. RC was on Women
  Empowerment Index in
  World
- 4. In Prelims exam English section had Double fillers, Errors, Para-Jumble, Cloze test and RC all conventional pattern.



#### **SBI PO MAINS 2017**

- 1. Paper was very difficult with the introduction of new pattern question it transformed the English section for all bank exams.
- 2. For the first time sectional timing and differential marking was introduced in Mains exam.
- 3. In Mains DI (Bar, Pie, Line, Graph, Missing)-19 Q and 2 sets of Caselet with total 6 Q.
- 4. 20/45 Questions were of Puzzles and Seating Arrangement and 10 Q of Logical Reasoning and 5 Q of Conditional Statement
- 5. 2Reading Comprehensions and no Cloze Test
- 6. New pattern in English section was introduced with questions of Statement Fillers, Paragraph Conclusion and Para-Jumble (odd one out).
- 7. GA section had less number of questions from Static and it more focused on Current Affairs and Banking.

#### SBI PO MAINS DESCRIPTIVE TEST

#### **Letter Writing**

- a) Letter as a principal to the student's parents regarding their responsibility towards their wards.
- b) Letter to the parents and telling them the challenges you facing and how you overcame
- c) Letter to editor.

#### **Essay Writing**

- a) Importance of knowing history for a citizen
- b) Effect of Salary Increase on Economy
- c) Effect of The New Game Pokemon GO.



#### **SBI CLERK PRELIMS 2016**

Subjects	Total Marks	General	OBC/ST/SC/OH/VI/HI/DXS
Reasoning Ability	35	7.75	3.25
Numerical Ability	35	5.5	2
English Language	30	6.75	3.25

- 1. Exam was of Easy Level.
- 2. All conventional questions were asked in all 3 sections.
- 3. Story based Reading comprehension, cloze test, Para jumble were there in English section.

	Can	ıdidate's Ca	ategory & "	Total Mark	s obtained	Candidate's Category & Total Marks obtained in SBI Clerk 2016 exam out of 100								
States	Gen	OBC	SC	ST	ОН	VI	HI	XS	DXS					
Madhya	54.75	54.75	36.5	9	36	12.75	14.25	11.75	19					
Pradesh														
Rajasthan	64.5	64.5	53.5	25.5	41.25	15.75	20.5	10.5	14.25					
Uttar	59	56.25	42.75	31.5	47.25	10.75	11.75	9.5	11.75					
Pradesh														
Himachal	57.5	57	42.75	48.25	22.75	17.25	22.25	9.25	36.25					
Pradesh														
West Bengal	51.25	35.25	32	20.75	11	14.25	11.25	11.5	18.5					
Maharashtra	51.5	51.5	51.5	24.5	39.5	55.75	14	11.25	23.75					
Delhi	66.25	50.75	56	10										
/Haryana														
Bihar	51.5	51.5	33.5	57.25	37	14.25	12	10.75	25.5					
Punjab	67.5	56.5	45	45										
Chhattisgarh	22.5	22.5	9.5	9.25	13	15	2.5	1.25	28.5					
Gujarat	42	42	42	28										
Uttarakhand	59.25	48.25	37.5	45.25	36.25	25.25	13.5	10.75	33.75					
Tamil Nadu	21.25	21.25	21.25	21	11.75	15	9.5	9.75	15.25					
NAGALAND	21.75	21.75	21.75	21.75	N/A	24.5	25	26.5	19.5					
Andhra	39.25	39.25	39.25	10	45.25	34	12.25	9	27.5					
Pradesh														
Jharkhand	38.5	38.5	31.5	29.25	11.25	11.75	10.5	11.25	31.75					

# SBI CLERK PRELIMS 2016



#### **SBI CLERK MAINS 2016**

States	State-wise Cut off (Out of 200)								
	SC	ST	OBC	GEN	XS	ОН	VI	HI	DXS
Madhya Pradesh	100.75	76.25	122.75	130.25	60.00	100.75	96.50	63.00	-
Uttar Pradesh	103.00	81.50	120.50	132.25	86.25	107.50	111.25	69.00	61.25
West Bengal	105.50	86.75	110.75	131.00	86.75	87.75	65.75	73.75	65.75
Bihar	98.25	80.50	123.00	130.25	76.50	103.75	101.00	60.50	62.50
Uttarakhand	102.25	105.50	116.75	133.50	69.75	106.00	107.25	66.50	86.00
Haryana	106.25		119.50	137.00					
Gujarat			112.00	122.50					
Telangana				123.25					
Punjab				138.50					
Maharashtra				123.50					
Andhra Pradesh				128.50			_		
Jharkhand				127.00					
Himanchal Pradesh				133.50		/			
Nagaland				115.75					
Karnataka				117.00					
Kerala				135.75					
Rajasthan				136.00					
Tamil Nadu				132.00					
Assam				124.50					
Chandigarh				121.75					

- 1. The level of Exam was Moderate-difficult.
- 2. Reasoning had a question of binary coding (triangles and dots).
- 3. Quant was difficult,
  Arithmetic was toughest.
- 4. Reading comprehension- 15 questions (What is wisdom, Education system)
- 5. General Awareness More questions from Current Affairs



#### **SBI SO 2016**

Subject	Mains
English	6.5/35
Quant (only for	4.25/35
the post of AMSY)	
Reasoning	12.5/50
Professional	45/100
Knowledge	
Total (Professional	59.25/100
Knowledge)	
Interview	10
Final (PK ( <u>100)+</u>	85.50/125
Interview(25))	

- 1. The Examination was of moderate level
- 2. For the first time Reasoning, Quant and English were only qualifying in nature
- 3. Professional Knowledge was of Easy to Moderate level, maximum number of questions were from DBMS, Data mining, Operating system, Computer language, Data structure.



#### **IBPS PO PRELIMS 2016**

English	Reasoning Ability	Quantitative Aptitude	Total
07.00	08.50	08.25	47.50

- 1. Level of exam was moderate.
- 2. 2 seating arrangement and 2 puzzles (20/35 questions of reasoning section)
- 3. English was difficult comparatively (all conventional questions were asked in Prelims).
- 4. Quant was easy-moderate.

#### **IBPS PO MAINS 2016**

English	Reasoning Ability	Computer	GA	Quantitative Aptitude	Total
04.75	05.25	06.50	10.75	12.50	52.50

- 1. The level of examination was Difficult.
- 2. 20/50 Questions of Data interpretation (Pie, Line, missing, caselet) in Quant Section.
- 3. English questions were of new pattern.
- 4. Reading comprehension-15-questions-2Reading comprehension-Economy based
- 5. New pattern of syllogism were introduced reasoning section was very difficult.
- 6. In computer max questions were from history and generations.



#### **IBPS CLERK PRELIMS 2016**

- **✓ Delhi- 67.25**
- **✓ Madhya Pradesh- 65.75**
- **✓ Uttarakhand-71.25**
- **✓ Bihar- 67.50**
- ✓ Rajasthan- 66.75
- **✓ West Bengal- 70.50**
- **✓ Haryana- 68.00**
- **✓ Punjab- 66.50**
- **✓ Uttar Pradesh- 67.75**
- ✓ Chattisgarh- 63.50

- ✓ Jharkhand- 70.75
- √Kerala-71
- **✓ Odisha-70.75**
- ✓ Andhra Pradesh-73.00
- **√ Gujarat- 58.75**
- **√Himanchal Pradesh-66.50**
- ✓ Maharashtra- 59.25
- √Tamil Nadu- 58.00
- √Karnataka-58.25
- ✓ Jammu and Kashmir- 68.75

#### **IBPS CLERK PRELIMS 2016**

- 1. Prelims exam was of Easy level.
- 2. The questions were of Conventional Pattern and there was only 1 Data interpretation set in Quant.
- 3. There were No fillers in English and Reading comprehension was story based.
- 4. A new trend was started in English language of prelims level
- 10 questions Reading comprehension
- 10 questions cloze test followed by many examin 2017
- 10 questions Errors

#### **IBPS CLERK MAINS 2016**

- 1. Level of IBPS Clerk Mains exam was moderate-difficult.
- 2. Data sufficiency in Quant and missing number series.
- 3. English was difficult with new pattern questions.
- 4. 2Reading comprehension, paragraph completion.
- 5. 27/40 questions of puzzle + seating arrangement
- 6. 3 statement Data sufficiency in Reasoning.
- 7. General Awareness section had maximum questions from Banking.



#### IBPS SO 2016-17

#### IBPS SO 2017 cut off (IT Officer):

Reasoning	English	Professional	nal Quantitative Tot	
		Knowledge	Aptitude	
09.00	05.00	13.75	08.25	44.40

- 1. Examination was of Moderate-difficult level.
- 2. English was difficult with new pattern questions.
- 3. Professional Knowledge had maximum questions from Networking.
- 4. Quant was of Easy moderate level.



#### IBPS SO 2016-17

IBPS SO 2017 cut off (Marketing Officers):							
Reasoning	English		Quantitative				
		Knowledge	Aptitude				
06.50	03.50	23.25	06.50				

IBPS SO 2017 cut off (Rajbhasha Adhikari):								
Reasoning	English	Professional	General					
		Knowledge	Awareness					
05.25	02.50	14.25	08.25					

#### **IBPS RRB OFFICER SCALE 1 MAINS**

- > Uttar Pradesh- 104.50
- **> Uttarakhand- 104.63**
- **➢ Bihar- 97.50**
- Rajasthan- 109.38
- **➢ West Bengal- 97.25**
- ➤ Haryana- 107.94
- **> Punjab- 105.06**
- ➤ Madhya Pradesh- 111.00
- Chhattisgarh- 96.44
- > Telangana- 78.50

- > Kerala- 101.88
- > Odisha- 105.06
- > Andhra Pradesh- 89.25
- **>** Gujarat- 107.94
- **→ Himanchal Pradesh- 97.69**
- ➤ Maharashtra- 89.25
- > Jammu and Kashmir- 94.69
- ► Jharkhand-94.69
- ➤ Tamil Nadu- 74.38
- > Assam- 97.50

#### **IBPS RRB SCALE 1 OFFICER**

- First time RRB Officer Recruitment had Prelims paper (2 sections Quant and Reasoning) with 80 Questions for 45 minutes
- The level of prelims exam was Easy-Moderate
- In Mains exam Quant was difficult and lengthy 15/40 Data interpretation 15/40 Arithmetic (miscellaneous) questions.
- Hindi was of easy level.
- English was tough in comparison to Hindi; there were new pattern questions in English language section with a question of 3 fillers with options having only 2 words.
- There were 2Reading comprehensions in English and only 1 Reading comprehension in Hindi section.



#### IBPS RRB OFFICE ASSISTANT FINAL RESULT

#### PROVISIONAL ALLOTMENT

Category								
SC	ST	OBC	UR	HI	OC	VI	EXS	
56.22	51.13	62.50	63.78	41.72	62.91	78.47	41.28	
23/06/91	20/12/92	14/03/92	30/05/93	01/06/85	19/04/92	29/08/95	01/07/83	
NI A	41.07	N/A	54.07	NI A	NΙΛ	NIA	NΙΔ	
INA	10/04/87	IVA	22/06/92	IVA	IVA	IVA	NA	
54.97	48.50	52.88	59.50	NA	47.75	NIA	38.47	
05/02/85	03/05/90	07/02/91	16/11/90	INA	11/11/90	INA	29/02/68	
57.35	53.69	65.97	69.00	52.38	59.47	57.16	46.47	
23/06/92	01/07/93	27/08/90	12/12/88	21/03/89	25/07/93	01/02/91	10/07/72	
NIA	54.16	NIA	67.60		NA	NIA	55.57	
NA	24/01/90	NA	09/01/93	NA		NA	08/06/93	
58.88	40.47	56.63	61.69	38.32	45.66	43.47	37.97	
31/10/89	27/02/91	01/05/89	03/09/94	12/10/95	11/06/94	02/04/86	10/05/79	
55.13		61.50	67.60	NA	63.50	69.75	50.53	
05/05/93	NA.	25/09/91	01/11/95		10/11/91	05/04/91	10/03/83	
53.57	54.53	56.66	63.85	NI A	33.91	47.66	37.38	
14/03/91	05/07/94	20/04/94	28/10/91	NA	03/07/90	19/09/91	06/01/68	
48.88	37.10	42.72	59.57	NI A	40.50	55.25	45.97	
20/07/91	03/03/91	06/08/91	03/03/92	NA	05/04/92	26/08/96	13/08/77	
48.82	46.57	60.57	63.10	43.72	51.38	62.85	38.57	
08/10/94	09/12/91	18/07/92	09/05/90	05/08/94	24/06/90	22/11/95	08/09/82	
47.25	44.82	53.78	56.25	48.97	50.94	41.00	33.94	
19/07/93	29/08/93	31/10/88	10/05/94	26/01/95	18/05/87	16/02/92	19/05/87	
52.32	43.41	63.10	67.07	43.19	43.22	41.78	48.07	
15/03/95	23/05/94	22/06/94	20/05/90	03/06/93	10/05/92	16/05/95	20/05/84	
	56.22 23/06/91 NA 54.97 05/02/85 57.35 23/06/92 NA 58.88 31/10/89 55.13 05/05/93 53.57 14/03/91 48.88 20/07/91 48.88 20/07/91 48.82 08/10/94 47.25 19/07/93 52.32	56.22 51.13 23/06/91 20/12/92  NA 41.07 10/04/87 54.97 48.50 05/02/85 03/05/90 57.35 53.69 23/06/92 01/07/93  NA 54.16 24/01/90 58.88 40.47 31/10/89 27/02/91 55.13 05/05/93 NA 05/05/93 53.57 54.53 14/03/91 05/07/94 48.88 37.10 20/07/91 03/03/91 48.82 46.57 08/10/94 09/12/91 47.25 44.82 19/07/93 29/08/93 52.32 43.41	56.22         51.13         62.50           23/06/91         20/12/92         14/03/92           NA         41.07         NA           54.97         48.50         52.88           05/02/85         03/05/90         07/02/91           57.35         53.69         65.97           23/06/92         01/07/93         27/08/90           NA         54.16         NA           24/01/90         NA         56.63           31/10/89         27/02/91         01/05/89           55.13         NA         61.50           25/09/91         53.57         54.53         56.66           14/03/91         05/07/94         20/04/94           48.88         37.10         42.72           20/07/91         03/03/91         06/08/91           48.82         46.57         60.57           08/10/94         09/12/91         18/07/92           47.25         44.82         53.78           19/07/93         29/08/93         31/10/88           52.32         43.41         63.10	SC         ST         OBC         UR           56.22         51.13         62.50         63.78           23/06/91         20/12/92         14/03/92         30/05/93           NA         41.07         NA         54.07           10/04/87         NA         54.07           22/06/92         54.97         48.50         52.88         59.50           05/02/85         03/05/90         07/02/91         16/11/90           57.35         53.69         65.97         69.00           23/06/92         01/07/93         27/08/90         12/12/88           NA         54.16         NA         67.60           24/01/90         NA         67.60         09/01/93           58.88         40.47         56.63         61.69           31/10/89         27/02/91         01/05/89         03/09/94           55.13         NA         61.50         67.60           05/05/93         NA         61.50         67.60           25/09/91         01/11/95         53.57         54.53         56.66         63.85           14/03/91         05/07/94         20/04/94         28/10/91         48.88         37.10         42.72	SC         ST         OBC         UR         HI           56.22         51.13         62.50         63.78         41.72           23/06/91         20/12/92         14/03/92         30/05/93         01/06/85           NA         41.07         NA         54.07         NA           54.97         48.50         52.88         59.50         NA           05/02/85         03/05/90         07/02/91         16/11/90         NA           57.35         53.69         65.97         69.00         52.38           23/06/92         01/07/93         27/08/90         12/12/88         21/03/89           NA         54.16         NA         67.60         NA           23/06/92         01/07/93         27/08/90         12/12/88         21/03/89           NA         54.16         NA         67.60         NA           31/10/89         27/02/91         01/05/89         03/09/94         12/10/95           55.13         NA         61.50         67.60         NA           05/05/93         NA         61.50         67.60         NA           14/03/91         05/07/94         20/04/94         28/10/91         NA	SC         ST         OBC         UR         HI         OC           56.22         51.13         62.50         63.78         41.72         62.91           23/06/91         20/12/92         14/03/92         30/05/93         01/06/85         19/04/92           NA         41.07         NA         54.07         NA         NA         NA           54.97         48.50         52.88         59.50         NA         47.75           05/02/85         03/05/90         07/02/91         16/11/90         11/11/90           57.35         53.69         65.97         69.00         52.38         59.47           23/06/92         01/07/93         27/08/90         12/12/88         21/03/89         25/07/93           NA         54.16         NA         67.60         NA         NA         NA           31/10/89         27/02/91         01/05/89         03/09/94         12/10/95         11/06/94           55.13         NA         61.50         67.60         NA         10/11/95           53.57         54.53         56.66         63.85         NA         33.91           14/03/91         05/07/94         20/04/94         28/10/91 <td< td=""><td>SC         ST         OBC         UR         HI         OC         VI           56.22         51.13         62.50         63.78         41.72         62.91         78.47           23/06/91         20/12/92         14/03/92         30/05/93         01/06/85         19/04/92         29/08/95           NA         41.07         NA         54.07         NA         NA         NA           54.97         48.50         52.88         59.50         NA         47.75         NA           05/02/85         03/05/90         07/02/91         16/11/90         NA         11/11/90         NA           57.35         53.69         65.97         69.00         52.38         59.47         57.16           23/06/92         01/07/93         27/08/90         12/12/88         21/03/89         25/07/93         01/02/91           NA         54.16         NA         67.60         NA         NA         NA           31/10/89         27/02/91         01/05/89         03/09/94         12/10/95         11/06/94         02/04/86           55.13         NA         61.50         67.60         NA         63.50         69.75           05/05/93         75.4.53</td></td<>	SC         ST         OBC         UR         HI         OC         VI           56.22         51.13         62.50         63.78         41.72         62.91         78.47           23/06/91         20/12/92         14/03/92         30/05/93         01/06/85         19/04/92         29/08/95           NA         41.07         NA         54.07         NA         NA         NA           54.97         48.50         52.88         59.50         NA         47.75         NA           05/02/85         03/05/90         07/02/91         16/11/90         NA         11/11/90         NA           57.35         53.69         65.97         69.00         52.38         59.47         57.16           23/06/92         01/07/93         27/08/90         12/12/88         21/03/89         25/07/93         01/02/91           NA         54.16         NA         67.60         NA         NA         NA           31/10/89         27/02/91         01/05/89         03/09/94         12/10/95         11/06/94         02/04/86           55.13         NA         61.50         67.60         NA         63.50         69.75           05/05/93         75.4.53	

- The preliminary exam was of Easy moderate level.
- The Mains exam was of Moderate level.
- In Mains exam there were 20 questions of miscellaneous (arithmetic) out of 40.
- 10 questions were of Data interpretation.
- Data sufficiency was also there in quant section.
- Hindi was moderate-difficult same as English.

Computer section was easy.

MADHYA	57.19	49.97	64.97	68.60	54.97	58.91	62.82	42.07
PRADESH	12/09/90	10/11/91	17/04/93	14/01/93	28/08/93	30/01/93	01/09/90	10/12/76
MAHARASHTRA	55.72	42.38	56.72	62.10	NA	46.82	NA	35.19
	15/07/91	28/02/94	04/03/91	19/11/91	INA	15/12/95	IVA	19/04/83
MANIPUR	NIA	38.25	55.50	55.78	NA	NIA	NIA	NIA
	NA	15/07/91	08/08/91	27/12/90	NA	NA	NA	NA
MEGHALAYA	NA							
MIZORAM	35.85	36.72	NIA	50.03	NIA	NIA	NIA.	NIA
	30/10/94	23/04/85	NA	27/12/92	NA	NA	NA	NA
NAGALAND		NI A	NIA	56.10	NA	NIA	NIA.	NIA
	NA	NA	NA	29/12/90	NA	NA	NA	NA
ODISHA	47.97	33.72	57.32	59.88	40.38	49.44	60.88	45.03
	01/07/93	03/03/91	02/07/95	10/03/95	01/07/91	16/05/94	01/05/95	21/06/75
PUDUCHERRY	49.97	NI A	57.60	59.75	NA	NA	NA	NA
	18/07/90	NA	21/11/91	29/01/94				

## IBPS RRB OFFICE ASSISTANT FINAL RESULT



#### SSC CGL 2016 TIER 1 / PRELIMS

Candidate	SSC CGL Cutoff Marks
Category	2016
UR	137.00
SC	114.00
ST	103.00
OBC	125 <mark>.50</mark>
Ex. S	92.00
OH	97.00
HH	20.00
VH	68.00



### Candidates qualified for Tier-III / CPT for Assistant Section Officer in CSS and Assistant in MEA

Category	Cut off
	Marks
General	449
SC	389
ST	370
OBC	424.5
ОН	366.5
НН	262



### Candidates qualified for Tier-III for Junior Statistical Officer (Grade-II)

Category	Cut off Marks
General	502
SC	423
ST	397
OBC	471
ОН	364
НН	230.25
VH	267.5



Category	Cut off Marks
General	422
SC	363.25
ST	341
OBC	397
ОН	333
нн	216
VH	336
Ex.S	287.5

**Candidates** qualified for Tier-III/DEST for all posts (except AAO, ASO/Assistant (in MEA and CSS) and Junior **Statistical Officer (Grade-II)** 



### SSC CGL Cutoff Tier 3 Exam for Post of Assistant Audit Officer

Category	Cut off Marks
General	536
SC	454
ST	427
OBC	493.75
OH	411
HH	264



### Must Do Questions – Takeaways from 2016 Bank Exams Reasoning

- Keep Practicing Puzzles and Seating Arrangement.
- Syllogism
- Coding Decoding (New Pattern)

- Blood Relation
- Direction sense and Inequality
- Machine I/O



#### Must Do Questions – Takeaways from 2016 Bank Exams English Language


- Develop Reading habits and Practice Reading Comprehensions
- Errors
- New Pattern Paragraph Questions (Paragraph completion, Paragraph Conclusion, Paragraph Restatement, Paragraph Fillers)
- Sentence/ Paragraph Improvement
- Phrase Connectors

- Cloze Test
- Jumbled Paragraph (odd one out) and conventional pattern Adda 247
- Sentence Fillers

### Must Do Questions – Takeaways from 2016 Bank Exams Quantitative Aptitude

- Data Interpretation (Bar, Pie Chart, Caselet, Radar, Line Graph)
- Inequalities
- Number Series
- Arithmetic Questions (Misc.)

- Approximation and Simplification
- DI (Tabular, Bar, Line)



### Must Do Questions – Takeaways from 2016 Bank Exams Computer Knowledge

- History and Generations of Computers
- Number System and Conversions
- Computer Network

- Computer Software
- I/O Devices and Computer Memory
- Terms related to Computer Security and Internet



### Must Do Questions – Takeaways from 2016 Bank Exams General Awareness Section

- Banking Awareness
- Static Awareness
- GK Capsule
- The Hindu Review



### Must Do Questions – Takeaways from 2016 SSC Exams Quantitative Aptitude Section

- Mensuration
- Number system
- Geometry
- Trigonometry

- Percentage and its application
- Data Interpretation (Pie Chart, Tabular, Bar Graph)



#### Must Do Questions – Takeaways from 2016 SSC Exams English Language Section

- 1. Vocab based Questions(Synonym-Antonym-Spellings)
- 2. Idiom, One-word Substitution
- 3. Fill in the blanks
- 4. Passages
- **5. Sentence Improvements**



### Must Do Questions – Takeaways from 2016 SSC Exams Reasoning Section

- Analogy and Series
- Blood relation
- Ranking
- Coding-decoding and Missing Characters

- Image questions
- Matrix
- Syllogism and Direction sense test



#### From an Aspirant...

Dear Parents,

I attempted a lot of exams this year.
SBI, IBPS, BOM, BOB, RBI, IPPB & other.

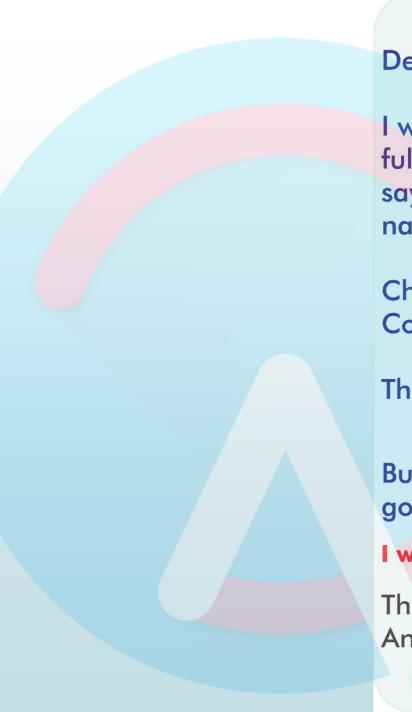
A request from my side is that please support me in all the possible scenarios. Whether I fail or whether I pass, I will not going to change but
One promise I am giving you all that

I will Grow, Grow & Grow & will achieve what I want to be.

Thanks..
An Aspirant...







#### From an Aspirant.... Dear Parents,

I worked very hard this year with full dedication and focus. But still can't say whether I will able to find my name on the list or not.

Change of Pattern, Toughest Exams, Competition, Pressure...

These are not Excuses but this is the REALITY...

But one more truth is that, I am not going to change.

I will Grow, Grow & Grow & will achieve what I want to be.

Thanks...

An Aspirant...



